

## Factsheet: Nagelmackers China New Economy Fund Classe de base CAP

Monthly reporting on 12/31/2024

Open-ended fund

NAV: **62.39** EUR



Morningstar is an independent provider of investment analyses. The Morningstar Rating of  $\bigstar$  to  $\bigstar \star \star \star \star \star$  is a quantitative evaluation for the past performances of an investment fund, taking into account risk and settled expenses. It doe not take into account qualitative elements and is calculated on the basis of a (mathematical) formula. The investment funds are ranked by category and compared with similar investment funds based on their score and are given one to five stars. In each category, the top 10% highest scores get 5 stars, the next 22,5% 4 stars, the middle 35% 3 stars, the next 22,5% 2 stars and the worst 10% 1 star. The rating is calculated monthly based on historical returns over the past three, five or ten years and does not take into account the future. Compartment that have not yet existed for 3 years will not receive a rating. For more details on the calculation methodology, please refer to <a href="https://www.morningstar.com/views/research/ratings.">https://www.morningstar.com/views/research/ratings.</a>

#### Objective

Nagelmackers China New Economy Fund aims to maximise returns through long-term capital growth. This goal is pursued by investing in companies that represent China's new economy. The fund will invest at least 70% to 100% of its value in the shares of these companies. The portfolio will focus on medium to large companies (with a minimum market capitalisation of HKD5 billion) with ample liquidity. 70% to 100% of the assets of this fund will be invested in stocks listed on the Hong Kong Stock Exchange that meet the above objective, in Chinese listed stocks through the Stock Connect programme, a unique cooperation between the Hong Kong, Shanghai and Shenzhen stock exchanges or Chinese listed stocks listed on US exchanges the so-called ADR stocks. Cash or cash equivalents can make up to 30% of the fund.

No benchmark is used for this fund and it is actively managed.

The dividend income of the share class is reinvested.

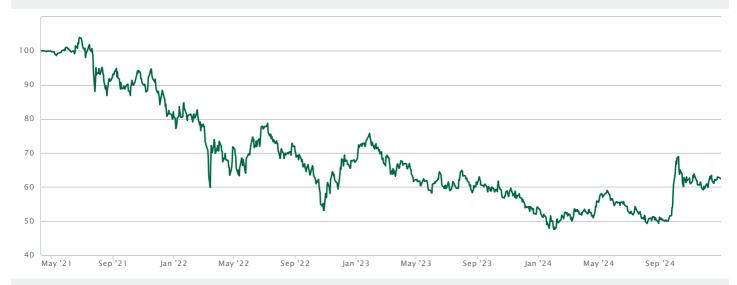
You can buy or sell shares in the fund on any banking day. Only in exceptional cases, redemptions can be limited or postponed. This is always done in the interest of the incumbent shareholders of the fund.

Recommendation: This fund may not be suitable for investors who plan to withdraw their money within 5 years.

This investment policy is taken in full from the Key Information. Capital and/or returns are not guaranteed or protected.

Indicate that the decision to invest in the UCI should take into account all characteristics and objectives of the promoted UCI: this fund is SFDR art.8

## Evolution of 100 € invested in this compartment from 4/9/2021 to 12/31/2024



Nagelmackers China New Economy Fund Classe de base CAP

Source: Infront, based on third-party information. This chart is based on previous years and therefore does not represent a reliable indicator for future results.

No

#### **Returns**

## Cumulative returns (less than a year) and annualized gross returns (a year or more) from 12/31/2024\*

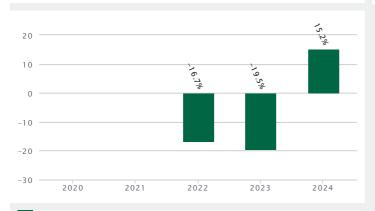
	1M	3M	YTD*	1Y	3Y	From start
Nagelmackers China New Economy Fund Classe de base CAP	+4.44%	-1.79%	+15.20%	+15.20%	-8.25%	-11.88%

**Gross dividends** 

Pays dividends

## Yearly return from 12/31/2024\*

Per calendar year, the accounting year ending December 31

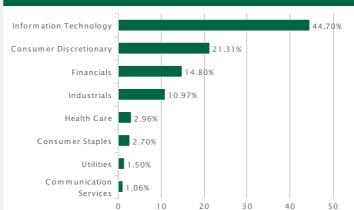


Nagelmackers China New Economy Fund Classe de base CAP

## **Compositions**

Top 10 holdings	
Tencent Holdings Ltd	9.75%
ALIBABA GROUP	8.67%
MEITUAN - SHS 114A/REG S	8.40%
XIAOMI CORP - REGISTERED SHS -B-	5.23%
JD.COM INC - CL A	5.02%
CHINA CONSTRUCTION BANK CORPORATION -H-	4.19%
TRIP COM GROUP LTD	3.49%
PING AN INS (GRP) CO -H-	3.33%
PINDUODUO	3.10%
YUM CHINA HOLDINGS INC WI	2.85%

# Sector breakdown - standardized



## **Features**

## General

## **Risk indicator**



The risk indicator assumes you keep the product for 7 years. This product does not have an expiry date. We have classified this product as 5 out of 7, which is a medium to high risk category. The following risks may not be (sufficiently) reflected by the above synthetic indicator: \* Liquidity risk: This risk arises in case of difficulty in selling a financial instrument at fair market value and at the desired time due to lack of buyers. \*

<sup>\*</sup> since the beginning of the year

 $<sup>\</sup>ensuremath{^{*}}$  The gross returns shown are calculated in the currency of the fund (sub-fund) and do not take into account any entry or exit fees or taxes. The returns shown are those of the past and do not constitute a guarantee for future returns. Source: Infront

Fund type Capitalization Fund size 2,276,464.99 EUR Size of the compartment 21,470,280.31 EUR 37.807.34

Outstanding shares Currency **EUR** 

ISIN code BE6325809513 Investment horizon Minimum 7 years

Legal structure Compartment of the investment

fund NAGELMACKERS under Belgian law

Compartment of Nagelmackers

Financial service CACEIS Belgium NV, Havenlaan 86C

b320, 1000 Brussels

Distributor Bank Nagelmackers nv,

Montoyerstraat 14, 1000 Brussels

Domicile Belgium

## Net asset value (NAV)

First NAV EUR 100.00 au 4/9/2021

Quote frequency The net asset value is calculated

daily in Brussels based on the last known values for this evaluation.

Publication on website http://www.tijd.be

http://www.lecho.be https://www.nagelmackers.be

Applied dates for orders

Orders received by Nagelmackers

before

D - 1 = closing date of the order reception period: each bank business day before 6 p.m. D = date of published net asset value

Evaluation date

D + 1 banking day in Brussels = date of calculation of net asset value

Valuation date

D + 4 banking days in Brussels = value date of subscriptions and refunds

Concentration risk: investment is made in a specific segment of the equity market namely Chinese equities. This makes the sub-fund more sensitive to fluctuations within this specific segment. \* Currency risk: investments may be denominated in other currencies. As these currencies are not fully hedged, there is foreign exchange risk. \* Shanghai - Hong Kong Stock Connect risks: this risk relates to the trading and clearing of securities via the Stock Connect. The Stock Connect is subject to quota restrictions, which may limit the Fund's ability to invest in Chinese A-shares in a timely manner. In addition, the Stock Connect is innovative in nature, the regulations are untested and there is no certainty as to how they will be applied, which may affect the Fund's ability to exercise its rights and interests in the China Shares. \* Flexibility Risk: The Fund invests in specific markets (China) where restrictions on repatriation of capital may result in a lack of flexibility. \* Sustainability risk: an environmental, social or corporate governance event or condition, the occurrence of which may have a material or potentially material adverse effect on the value of an investment. For a complete overview of the risks of this fund, please refer to the relevant section in the prospectus, available from the financial services provider or via the website.

#### Fees

Entry fee Maximum 2.5%

Exit fee Not Applicable

1,40% Management costs

Ongoing charges 1,80%. The ongoing charges shown

are based on the last financial year of the fund. This figure may vary from year to year. Management fees and other administrative or operating expenses: 1.7% Portfolio

transaction costs: 0.1%

Changing fee Not Applicable

Performance fee Not Applicable

Swing price Applicable. For more information,

> please refer to the relevant section in the prospectus.

Anti-dilution levy Not Applicable

Custodian fee Free of charge when held in a

securities account with Nagelmackers NV

## **Fiscality**

1.32% (max. EUR 4,000) Exchange Tax on Exit (TOB)

applicable upon sale

Tax on Dividends\* Not Applicable Withholding tax on capital gains on

debt claims (TIS BIS)\*

Not Applicable

Withholding tax on capital gains on debt claims (TIS BIS) of 30% for any investor who is a natural person and a tax resident of Belgium, on all or part of the capital gains realised on the redemption of (a) share certificates/units of investment funds that invest more than 10% of their assets directly or indirectly in debt claims (bonds, liquidities, etc.). In case of capital loss, no withholding tax is due.

\* Exemption for non-residents provided that the required declaration is signed.

#### Lexicon

**HIGH YIELD BONDS:** Fixed income securities issued by companies with poor credit ratings. They offer higher returns, but are associated with greater risks for investors.

EMERGING MARKETS HARD CURRENCY: fixed-income securities of any type of issuer in emerging countries, issued in hard currency (USD or EUR)

FIXED INCOME: Fixed rate investments, such as bonds and cash.

**INVESTMENT GRADE:** A credit rating for fixed-income securities, by which the rating agencies certify good to very good creditworthiness. This means a rating of BBB- or higher by Standard & Poor's or an identical rating by Moody's or Fitch. For these bonds, it is assumed that the risk of default is lower than for bonds with a low credit rating. "Default" refers to a company that is no longer able to make interest payments or repay the original investment.

**VOLATILITY:** The change in the price of a financial instrument or the market as a whole. The higher the volatility, the greater the risk to the investor.

**SOLVABILITY (RATING):** A measure of the ability of a person, state or company to pay its debts. The higher the creditworthiness, the easier it is to obtain loans from third parties.

**SWING PRICING:** Swing pricing is a technique used to eliminate the negative impact on the net asset value of a fund or sub-fund caused by the entry and exit of participants in that fund or sub-fund. This technique aims to protect participants in the fund or sub-fund who do not want to leave. In practice, it is the incoming or outgoing participants who bear the costs generated by their transactions.

OTHER: "Other" on a chart refers to instruments that are not included in the applied allocation.

**EMERGING MARKETS:** Les pays émergents sont des nations où l'activité sociale et entrepreneuriale se développe rapidement et qui sont sur la voie de l'industrialisation.

**ANTI-DILUTION LEVY:** The fund may choose to charge an additional entry or exit fee. This is only possible when a predetermined threshold is exceeded. The proceeds of the fee are allocated directly to the fund.

**SFDR:** The Sustainable Finance Disclosure Regulation (SFDR) is a European regulation introduced to improve transparency in the market for sustainable investment products, to prevent greenwashing and to increase transparency around sustainability claims made by financial market participants.

maturity breakdown: (Graphical) breakdown of bond maturities

breakdown by rating: (Graphical) distribution of bond ratings in the fund's portfolio.

#### **Legal information**

- The term "fund" should be understood to mean an open-ended investment company (with variable capital), or a sub-fund of an open-ended investment company, or a mutual fund.
- Any decision to invest in the financial instrument referred to in this document should be made after having read the most recent version of the
  prospectus and Key Investor Information.
- The information contained in this report does not take into account the financial situation, experience, knowledge and investment objectives of each investor: each potential investor is therefore advised to obtain additional information from his or her Nagelmackers agency.
- This document has been compiled by Nagelmackers on the basis of sources that have been selected with the utmost care and are considered complete and reliable.

Responsible publisher: Banque Nagelmackers S.A., Rue Montoyer 14, 1000 Brussels - 0404.140.107

You can address any complaint to the Complaints Service of Bank Nagelmackers nv (Montoyerstraat 14, 1000 Brussels) or communicate it via nagelmackers.be or via plaintes@nagelmackers.be. You can also contact the competent body in the mediation of banking and investment services and the distribution of financial instruments (Ombudsman in Financial litigations, North Gate II, Koning Albert II-laan 8, 1000 Brussels) via Ombudsman@OmbFin.be.Albert II-laan 8, 1000 Brussels) via Ombudsman@Ombddsfin.be.

Powered by

